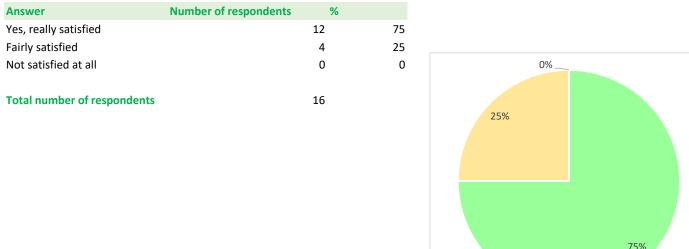
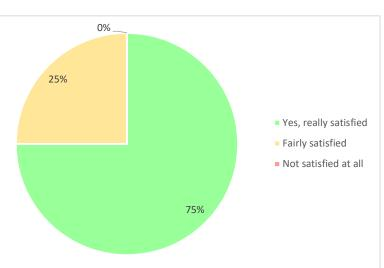
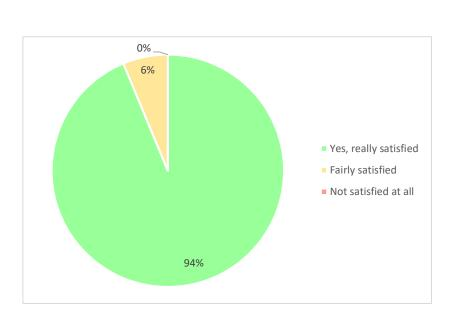
1. Was there sufficient information provided to participants on the schedule, venue, etc. of the event before the start of the summer school?





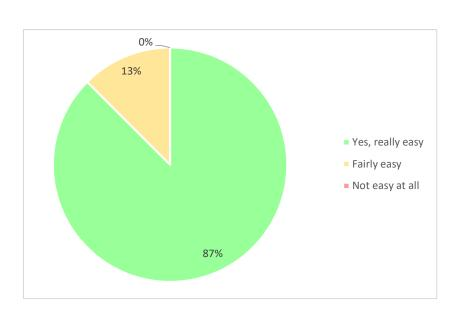
2. Was the communication among the organisation and participants effective?

Answer	Number of respondents	%	
Yes, really satisfied		15	93.75
Fairly satisfied		1	6.25
Not satisfied at all		0	0
Total number of respondents		16	



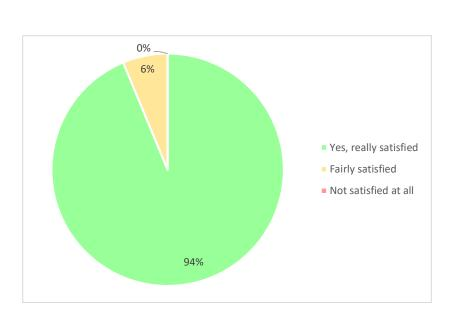
3. Was the venue of the Summer School easy to find?

Answer	Number of respondents	%
Yes, really easy	14	87.5
Fairly easy	2	12.5
Not easy at all	0	0
Total number of respondents	16	



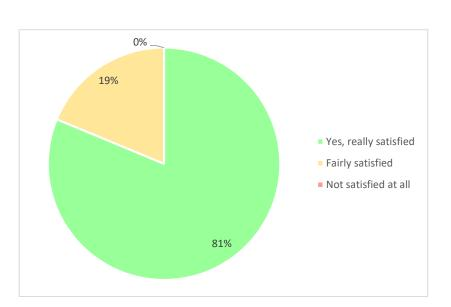
4. Are the provided facilities adequate for the learning activities developed?

Answer	Number of respondents	%	
Yes, really satisfied		15	93.75
Fairly satisfied		1	6.25
Not satisfied at all		0	0
Total number of respondents		16	



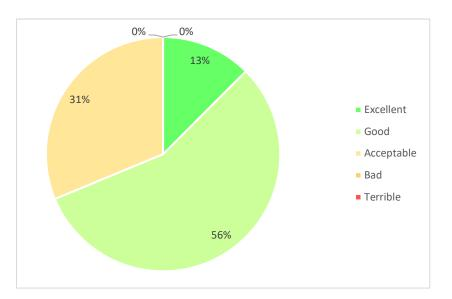
5. Is the learning environment conducive?

Answer	Number of respondents	%	
Yes, really satisfied		13	81.25
Fairly satisfied		3	18.75
Not satisfied at all		0	0
Total number of respondents		16	



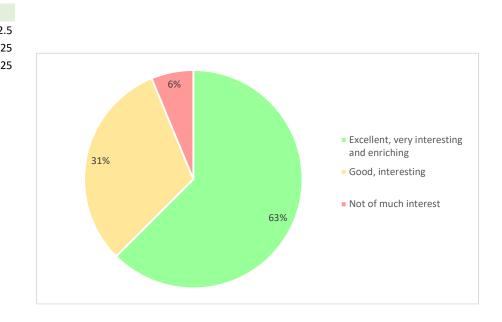
6. How did you find the overall organisation of the Summer School?

Answer	Number of respondents	%	
Excellent		2	12.5
Good		9	56.25
Acceptable		5	31.25
Bad		0	0
Terrible		0	0
Total number of respondents	-	16	



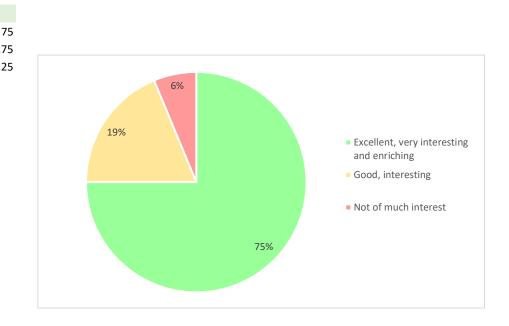
7. Were the lectures interesting and useful for the further development of your skills as a (future) professional?

Answer	Number of respondents	%
Excellent, very interesting and enriching	10	62.
Good, interesting	5	31.2
Not of much interest	1	6.2
Total number of respondents	16	i



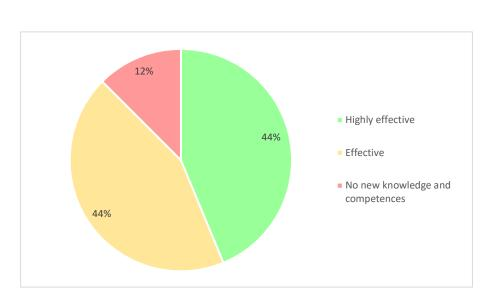
8. Were the field trips interesting and useful for the further development of your skills as a (future) professional?

Answer	Number of respondents %	
Excellent, very interesting and enriching	12	75
Good, interesting	3	18.75
Not of much interest	1	6.25
Total number of respondents	16	



9. How effective was the practical part of the Summer School?

Answer	Number of respondents	%	
Highly effective		7	43.75
Effective		7	43.75
No new knowledge and competences		2	12.5
Total number of respondents		16	

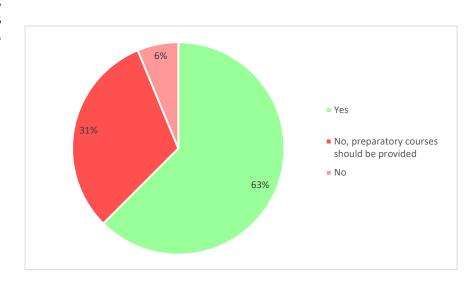


10. Which of the concepts/ practices learned did you find most useful and interesting?

Answer	Number of rest %	
Edible city	8	50
co-city	5	31.25
Floodable parks	2	12.5
Renaturation	8	50
Geoparks	7	43.75
Green in private gardens	1	6.25
Challenges of urban growth in the mountains	6	37.5
Ecological connectivity	1	6.25
Management of national parks in mountains	7	43.75
Climate change adaptation	2	12.5
Urban heat island	1	6.25
Citizen science	3	18.75
Urban agriculture	4	25
Drought and urban trees	3	18.75
Total number of respondents	16	

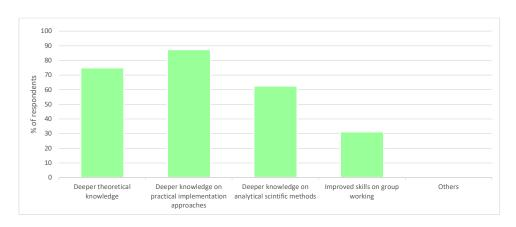
11. Was your level of preparation sufficient for the perception of lectures and practical exercises?

Answer	Number of respondents	%	
Yes	10	62	.5
No, preparatory courses should be provided	5	31.2	25
No	1	6.2	25
Total number of respondents	16	i	



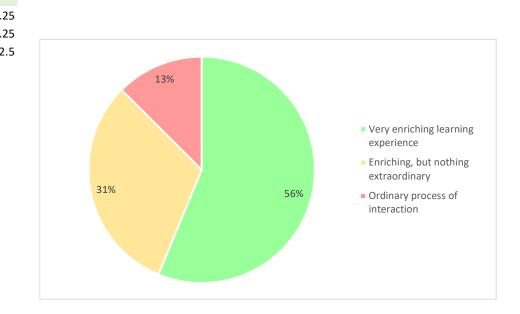
12. What new skills have you personally acquired as a result of your participation in the Summer School?

Answer	Number of respondents %	6
Deeper theoretical knowledge	12	75
Deeper knowledge on practical implementation approaches	14	87.5
Deeper knowledge on analytical scintific methods	10	62.5
Improved skills on group working	5	31.25
Others	0	0
Total number of respondents	16	



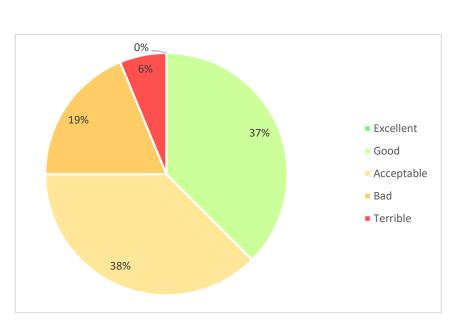
13. Was the work with an international team during the practical part of the Summer School (development of research group projects) enriching for you?

Answer	Number of respondents	%	
Very enriching learning experience		9	56.2
Enriching, but nothing extraordinary		5	31.2
Ordinary process of interaction		2	12.
Total number of respondents	:	16	



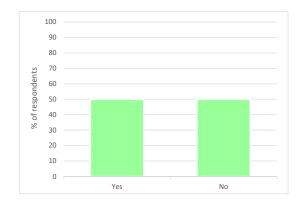
14. How did you find the cultural programme of the Summer School?

Answer	Number of respondents	%	
Excellent		0	0
Good		6	37.5
Acceptable		6	37.5
Bad		3	18.75
Terrible		1	6.25
Total number	0	16	



15. Do you have any wishes and recommendations for improvement that should be considered in a possible future Summer School?

Answer	Number of respondents	%	
Yes		8	50
No		8	50
Total number of respondents	1	16	



	8									
s	7									
dent	6									
Number of respondents	5		_							
fres	4									
er o	3				_					
nmb	2									
Z	1									
	0					1				
		More pra	ctical sess	ions Offer	of more cultu activities	ıral Mor	e activities i field	n the	Organisation of preparatory courses before the Summer School	Less intensive

Recommendations/wishes	Number of respondents
More practical sessions	5
Offer of more cultural activities	3
More activities in the field	4
Organisation of preparatory courses before the Summer School	1
Less intensive	1